



## STILL LED Lighting

### Leading the market today, transforming the future.

Still has been designing, developing, and manufacturing LED lighting products resulting in a far reaching portfolio.

# Delivering best Performance and Quality



We apply best known methods for handling issues associated with thermal management, optics, energy management and ease of installation to deliver industry leading results.



We perform extensive validation and environmental testing to ensure product quality.

#### Lifetime & reliability

#### **Rigorous Testing**



We offer various specifications as per your needs and fullfill them with flying colours.

Our LED lighting products generate the truest colour and the best light intensity.

### Colour Consistency & Light Quality

### **Meeting Specifications**



**Every Solution for Every Industry and Household.** We offer 350+ Lighting products!

RoHS

## LED LIGHTS

#### SLIM PANEL LIGHT \SL-01

| WATTS        | 8W (cut size 4")<br>15W (cut size 6")<br>22W (cut size 8") |
|--------------|--|
| ТҮРЕ         | Ceiling light  |
| HOUSING      | Aluminum die casting                                       |
| DRIVER       | Non-Isolated (Indian)                                      |
| SHAPE        | Square   Round   |
| POWER FACTOR | ≥ 0.95   |
| ССТ          | 3000K, 4000K, 6500K  |

#### PANEL LIGHT (PE - Series) SL-02

| WATTS        | 12W (cut size 4")<br>18W (cut size 6") |
|--------------|--|
| ТҮРЕ         | Ceiling light (Back Lit)               |
| HOUSING      | PC                                     |
| DRIVER       | Non-Isolated (Indian)                  |
| SHAPE        | Square   Round                         |
| POWER FACTOR | ≥ 0.95                                 |
| ССТ          | 3000K, 4000K, 6500K                    |

#### PANEL LIGHT (SE - Series) SL-03

| WATTS        | 9W (Cut size 4")<br>12W (Cut size 5")<br>16W (Cut Size 6") |
|--------------|--|
| ТҮРЕ         | Ceiling light (Back-Lit)                                   |
| HOUSING      | PC   |
| DRIVER       | Non-Isolated (Indian)                                      |
| SHAPE        | Square   Round   |
| POWER FACTOR | ≥ 0.95   |
| ССТ          | 3000K, 4000K, 6500K  |

(CE)

<u>msmè</u>

And

C







®


















#### PANEL LIGHT (Alpina) \SL-04

| WATTS        | 9W (Cut size 4")<br>12W (Cut size 5")<br>16W (Cut Size 6")<br>22W (Cut Size 8") |
|--------------|---|
| ТҮРЕ         | Ceiling light (Back-Lit)  |
| HOUSING      | PC  |
| DRIVER       | Non-Isolated (Indian)   |
| SHAPE        | Square   Round  |
| POWER FACTOR | ≥ 0.95  |
| сст          | 3000K, 4000K, 6500K   |



#### PANEL LIGHT (Adjustable) \SL-05


| WATTS        | 9W   12W   15W  <br>18W  |
|--------------|--------------------------|
| ТҮРЕ         | Ceiling light (Back-Lit) |
| HOUSING      | PC                       |
| DRIVER       | Non-Isolated (Indian)    |
| SHAPE        | Square   Round           |
| POWER FACTOR | ≥ 0.95                   |
| ССТ          | 3000K, 4000K, 6500K      |



#### MOON LIGHT (Adjustable)

| WATTS        | 15W                      |
|--------------|--------------------------|
| ТҮРЕ         | Ceiling light (Back-Lit) |
| HOUSING      | PC                       |
| DRIVER       | Non-Isolated (Indian)    |
| POWER FACTOR | ≥ 0.95                   |
| ССТ          | 3000K, 4000K, 6500K      |





#### MOON LIGHT \SL-07

| WATTS        | 9W (Cut Size 3")         |
|--------------|--------------------------|
| ТҮРЕ         | Ceiling light (Back-Lit) |
| HOUSING      | PC                       |
| DRIVER       | Non-Isolated (Indian)    |
| POWER FACTOR | ≥ 0.95                   |
| ССТ          | 3000K, 4000K, 6500K      |

#### SURFACE LIGHT \SL-08

| WATTS        | 8W (Cut size 4")<br>15W (Cut size 6")<br>20W (Cut Size 8") |
|--------------|--|
| ТҮРЕ         | Ceiling light (Back-Lit)                                   |
| HOUSING      | Aluminium Die Casting                                      |
| DRIVER       | Non-Isolated (Indian)                                      |
| SHAPE        | Square   Round   |
| POWER FACTOR | ≥ 0.95   |
| ССТ          | 3000K, 4000K, 6500K  |



#### SURFACE LIGHT (NE-Series) **SL-09**

| WATTS        | 9W   15W                 |
|--------------|--------------------------|
| ТҮРЕ         | Ceiling light (Back-Lit) |
| HOUSING      | PC                       |
| DRIVER       | Non-Isolated (Indian)    |
| POWER FACTOR | ≥ 0.95                   |
| ССТ          | 3000K, 4000K, 6500K      |









#### DEEP DOWN LIGHT \SL-10

| WATTS        | 12W   18W   22W          |
|--------------|--------------------------|
| ТҮРЕ         | Ceiling light (Back-Lit) |
| HOUSING      | Aluminium Die Casting    |
| DRIVER       | Non-Isolated (Indian)    |
| POWER FACTOR | ≥ 0.95                   |
| SHAPE        | Square   Round           |
| сст          | 3000K, 4000K, 6500K      |

#### SMALL DEEP DOWN LIGHT \SL-11

| WATTS        | 12W   18W   22W          |
|--------------|--------------------------|
| ТҮРЕ         | Ceiling light (Back-Lit) |
| HOUSING      | Aluminium Die Casting    |
| DRIVER       | Non-Isolated (Indian)    |
| POWER FACTOR | ≥ 0.95                   |
| SHAPE        | Round                    |
| ССТ          | 3000K, 4000K, 6500K      |



#### CONCEALED LIGHT (DwD)\SL-12

| WATTS        | 7W (Cut Size 3")         |
|--------------|--------------------------|
| ТҮРЕ         | Ceiling light (Back-Lit) |
| HOUSING      | PC                       |
| DRIVER       | Non-Isolated (Indian)    |
| POWER FACTOR | ≥ 0.95                   |
| ССТ          | 3000K, 4000K, 6500K      |







#### CONCEALED LIGHT \SL-13

| WATTS        | 7W (Cut Size 3")         |
|--------------|--------------------------|
| ТҮРЕ         | Ceiling light (Back-Lit) |
| HOUSING      | PC                       |
| DRIVER       | Non-Isolated (Indian)    |
| POWER FACTOR | ≥ 0.95                   |
| сст          | 3000K, 4000K, 6500K      |

## TWIST & FIT CONCEALED LIGHT

| WATTS        | 6W (Cut Size 3")<br>7W (Cut Size 4") |
|--------------|--------------------------------------|
| ТҮРЕ         | Ceiling light (Back-Lit)             |
| HOUSING      | РС                                   |
| DRIVER       | Non-Isolated (Indian)                |
| POWER FACTOR | ≥ 0.95                               |
| ССТ          | 3000K, 4000K, 6500K                  |



#### CONCEALED COB LIGHT \SL-15

| WATTS        | 7W 9W 12W (Cut Size<br>3" 4" 5") |
|--------------|----------------------------------|
| ТҮРЕ         | Ceiling light (Back-Lit)         |
| HOUSING      | PC with Heat Sink                |
| DRIVER       | Non-Isolated (Indian)            |
| POWER FACTOR | ≥ 0.95                           |
| ССТ          | 3000K, 4000K, 6500K              |







#### CONCEALED COB LIGHT \SL-16

| WATTS        | 9W 12W (Cut Size 3" 4")  |
|--------------|--------------------------|
| ТҮРЕ         | Ceiling light (Back-Lit) |
| HOUSING      | PC with Heat Sink        |
| DRIVER       | Non-Isolated (Indian)    |
| POWER FACTOR | ≥ 0.95                   |
| сст          | 3000K, 4000K, 6500K      |

#### CONCEALED COB LIGHT \SL-17

| WATTS        | 6W (Cut Size 3")      |
|--------------|-----------------------|
| TYPE         | Ceiling light         |
| HOUSING      | PC with Heat Sink     |
| DRIVER       | Non-Isolated (Indian) |
| POWER FACTOR | ≥ 0.95                |
| ССТ          | 3000K, 4000K, 6500K   |



#### DELTA COB LIGHT \SL-18

| WATTS        | 7W   9W   12W   15W<br>  18W   20W |
|--------------|------------------------------------|
| TYPE         | Ceiling light                      |
| HOUSING      | Aluminium                          |
| DRIVER       | Isolated (Indian)                  |
| POWER FACTOR | ≥ 0.95                             |
| ССТ          | 3000K, 4000K, 6500K                |





#### DEEP COB LIGHT \SL-19

| WATTS        | 9W   12W   15W      |
|--------------|---------------------|
| ТҮРЕ         | Ceiling light       |
| HOUSING      | Aluminium           |
| DRIVER       | Isolated (Indian)   |
| POWER FACTOR | ≥ 0.95              |
| SHAPE        | Round               |
| сст          | 3000K, 4000K, 6500K |



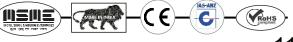
#### DEEP COB LIGHT \SL-20

| WATTS        | 18W - 9+9W<br>30W - 15+15W |
|--------------|----------------------------|
| TYPE         | Ceiling light              |
| HOUSING      | Aluminium                  |
| DRIVER       | Non-Isolated (Indian)      |
| POWER FACTOR | ≥ 0.95                     |
| SHAPE        | Square                     |
| сст          | 3000K, 4000K, 6500K        |



# SURFACE CYLINDER LIGHT

| WATTS        | 9W   15W   20W      |
|--------------|---------------------|
| ТҮРЕ         | Ceiling light       |
| HOUSING      | Aluminium           |
| DRIVER       | Isolated (Indian)   |
| POWER FACTOR | ≥ 0.95              |
| ССТ          | 3000K, 4000K, 6500K |







#### PANEL LIGHT \SL-22

| WATTS        | 24-70W                   |
|--------------|--------------------------|
| ТҮРЕ         | Ceiling light (Back-Lit) |
| HOUSING      | Steel Fabricated         |
| DRIVER       | Isolated (Indian)        |
| POWER FACTOR | ≥ 0.95                   |
| SIZE         | 2x2, 1x1, 1x2, 1x4       |
| ССТ          | 3000K, 4000K, 6500K      |

#### TUBE LIGHT (Batton) \SL-23

| WATTS        | 20W   22W   36W   40W |
|--------------|-----------------------|
| ТҮРЕ         | Wall light            |
| HOUSING      | Aluminium   PC        |
| DRIVER       | Non-Isolated (Indian) |
| POWER FACTOR | ≥ 0.95                |
| ССТ          | 3000K, 4000K, 6500K   |



#### STREET LIGHT \SL-24

| WATTS        | 20W   24W   26W   50W<br>100W   150W |
|--------------|--------------------------------------|
| ТҮРЕ         | Street light                         |
| HOUSING      | Aluminium Die Casting                |
| DRIVER       | Isolated (Indian)                    |
| POWER FACTOR | ≥ 0.95                               |
| ССТ          | 3000K, 4000K, 6500K                  |

<u>msmè</u>

CANAKELINE









#### FLOOD LIGHT (Module) SL-25

| WATTS        | 50-1200W                                 |
|--------------|--|
| ТҮРЕ         | High Intensity Light<br>(1 Module - 50W) |
| HOUSING      | Aluminium Die Casting                    |
| DRIVER       | Isolated (Indian)                        |
| POWER FACTOR | ≥ 0.95                                   |
| ССТ          | 3000K, 4000K, 6500K                      |

#### FLOOD LIGHT (VK) SL-26

| WATTS        | 50W   100W   150W  <br>200W |
|--------------|-----------------------------|
| ТҮРЕ         | High Intensity Light        |
| HOUSING      | Aluminium Die Casting       |
| DRIVER       | Isolated (Indian)           |
| POWER FACTOR | ≥ 0.95                      |
| ССТ          | 3000K, 4000K, 6500K         |

#### FLOOD LIGHT (Down) SL-27

| WATTS        | 50W   100W   150W  <br>200W                    |
|--------------|--|
| TYPE         | High Intensity Light                           |
| HOUSING      | Aluminium Die Casting                          |
| DRIVER       | Isolated (Indian)                              |
| POWER FACTOR | ≥ 0.95   |
| ССТ          | 3000K, 4000K, 6500K,<br>Red, Green, Blue, Pink |

**(€ €**)

<u>msmè</u>

-C















RoHS





#### FLOOD LIGHT (BackChoke) SL-28

| WATTS        | 50W   100W   150W  <br>200W   240W                |
|--------------|---|
| ТҮРЕ         | High Intensity Light<br>(Glass   Glass with Lens) |
| HOUSING      | Aluminium Die Casting                             |
| DRIVER       | Isolated (Indian)                                 |
| POWER FACTOR | ≥ 0.95  |
| сст          | 3000K, 4000K, 6500K,<br>Red, Green, Blue, Pink    |

#### FLOOD LIGHT (Lense) SL-29

| WATTS        | 50W   100W   150W  <br>200W |
|--------------|-----------------------------|
| ТҮРЕ         | High Intensity Light        |
| HOUSING      | Aluminium Die Casting       |
| DRIVER       | Isolated (Indian)           |
| POWER FACTOR | ≥ 0.95                      |
| ССТ          | 3000K, 4000K, 6500K         |





| WATTS        | 50W   100W   150W  <br>200W   250W |
|--------------|------------------------------------|
| ТҮРЕ         | High Intensity Light               |
| HOUSING      | Aluminium Die Casting              |
| DRIVER       | Isolated (Indian)                  |
| POWER FACTOR | ≥ 0.95                             |
| ССТ          | 3000K, 4000K, 6500K                |

CE

<u> MSME</u>









### INDUSTRIAL LIGHT \SL-31

| WATTS        | 100-180W             |
|--------------|----------------------|
| ТҮРЕ         | Ceiling Light        |
| HOUSING      | Aluminium            |
| DRIVER       | Isolated (Indian)    |
| POWER FACTOR | ≥ 0.95               |
| FOCUS        | Long Forces 100-200m |
| ССТ          | 3000K, 4000K, 6500K  |



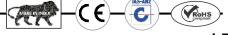
#### INDUSTRIAL BULB \SL-32

| WATTS        | 24W   60W           |
|--------------|---------------------|
| ТҮРЕ         | Ceiling Light       |
| HOUSING      | Aluminium           |
| DRIVER       | Isolated (Indian)   |
| POWER FACTOR | ≥ 0.95              |
| ССТ          | 3000K, 4000K, 6500K |



| WATTS        | 10-30W                |
|--------------|-----------------------|
| ТҮРЕ         | Ceiling Light         |
| HOUSING      | Aluminium Die Casting |
| DRIVER       | Isolated (Indian)     |
| POWER FACTOR | ≥ 0.95                |
| сст          | 3000K, 4000K, 6500K   |

<u> MSMÈ</u>










#### BULKHEAD LIGHT \SL-34

| WATTS        | 12-15W                |
|--------------|-----------------------|
| ТҮРЕ         | Outdoor Wall Light    |
| HOUSING      | PC                    |
| DRIVER       | Non-Isolated (Indian) |
| POWER FACTOR | ≥ 0.95                |
| сст          | 3000K, 4000K, 6500K   |

#### WALL LIGHT (Up-down) \ SL-35

| WATTS        | 5+5W   8+8W           |
|--------------|-----------------------|
| ТҮРЕ         | Wall Light            |
| HOUSING      | Aluminium Die casting |
| DRIVER       | Non-Isolated (Indian) |
| POWER FACTOR | ≥ 0.95                |
| ССТ          | 3000K, 4000K, 6500K   |



#### WALL LIGHT (Lens) **SL-36**

| WATTS        | 2W   4W   6W   8W  <br>10W   12W |
|--------------|----------------------------------|
| ТҮРЕ         | Wall Light                       |
| HOUSING      | Aluminium Die casting            |
| DRIVER       | Non-Isolated (Indian)            |
| POWER FACTOR | ≥ 0.95                           |
| ССТ          | 3000K, 4000K, 6500K              |

(CE)

MARE IN INDIA

<u>msmè</u>





#### ROPE LIGHT \SL-37

| VOLTAGE      | 220-230V AC  |
|--------------|--------------|
| ТҮРЕ         | Multipurpose |
| HOUSING      | PC           |
| DRIVER       | N/A          |
| POWER FACTOR | ≥ 0.95       |
| COLOURS      | All          |

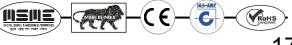
#### GARDEN LIGHT \SL-38

| WATTS        | 20-100W                  |
|--------------|--------------------------|
| ТҮРЕ         | Outdoor Lights           |
| HOUSING      | Aluminium Die Casting    |
| DRIVER       | Isolated (Indian)        |
| POWER FACTOR | ≥ 0.95                   |
| USE          | Gardens   Fancy   Street |



#### **DRIVER** \<u>**SL-39**</u>

| WATTS        | 6-22W (Non-isolated)<br>18-100W (Isolated)         |
|--------------|--|
| CURRENT      | upto 300mA (Non-Isolated)<br>0-2000mA (Isolated)   |
| VOLTAGE      | upto 81V DC (Non-Isolated)<br>42-72V DC (Isolated) |
| POWER SUPPLY | Non-Isolated (Indian)                              |
| POWER FACTOR | ≥ 0.95   |









#### HIGH-MAST POLE LIGHT \SL-40

| WATTS   | 500-5000W           |
|---------|---------------------|
| ТҮРЕ    | Pole Light          |
| HOUSING | Steel Fabricated    |
| HEIGHT  | 12-60m              |
| SHAPE   | Octagonal   Tubular |



#### BLDC FAN \SL-41

| WATTS    | 28-30W                |
|----------|-----------------------|
| ТҮРЕ     | Fan                   |
| HOUSING  | Aluminium Die Casting |
| COLOURS  | White   Brown         |
| FEATURES | With Remote Control   |



| WATTS        | 24-50W                     |
|--------------|----------------------------|
| ТҮРЕ         | Ceiling   Wall Light       |
| HOUSING      | Aluminium                  |
| DRIVER       | Isolated (Indian  Philips) |
| POWER FACTOR | ≥ 0.95                     |
| ССТ          | 3000K, 4000K, 6500K        |
| STRIP SIZE   | 5m (All colours)           |







#### STREET POLE LIGHT \SL-43

| WATTS   | 40-200W             |
|---------|---------------------|
| ТҮРЕ    | Pole Light          |
| HOUSING | Steel Fabricated    |
| HEIGHT  | 6-12m               |
| SHAPE   | Octagonal   Tubular |

#### HANGING PROFILE LIGHT \SL-44

| WATTS        | 24-60W                 |
|--------------|------------------------|
| ТҮРЕ         | Ceiling Light          |
| HOUSING      | Aluminium              |
| DRIVER       | Isolated (Indian)      |
| POWER FACTOR | ≥ 0.95                 |
| сст          | 3000K, 4000K, 6500K    |
| SIZE         | 2 ft, 4 ft, 6 ft, 8 ft |



#### SOLAR STREET LIGHT \SL-45

| WATTS    | 12-60W                  |
|----------|-------------------------|
| ТҮРЕ     | Semi Solar   All in one |
| BATTERY  | Lithium ion   LFP       |
| BACKUP   | 12-36 hrs               |
| FUNCTION | Dimming & Sensor        |





### SD-RMT Series Recessed Installation SD-EMT Series Recessed Installation SD-MT Series pendant & surface mount

#### LED LIGHTS

#### MAGNETIC TRACK LIGHT \SL-46

| WATTS        | 10-30W                |
|--------------|-----------------------|
| ТҮРЕ         | Ceiling Light         |
| HOUSING      | Aluminium Die Casting |
| DRIVER       | Isolated              |
| POWER FACTOR | ≥ 0.95                |
| ССТ          | 3000K, 4000K, 6500K   |

#### SEARCH LIGHT (Tower) \SL-47

| WATTS        | 150W   200W   250W    |
|--------------|-----------------------|
| ТҮРЕ         | High Intensity Light  |
| HOUSING      | Aluminium Die Casting |
| DRIVER       | Isolated (Indian)     |
| POWER FACTOR | ≥ 0.95                |
| FOCUS        | upto 700m             |
| ССТ          | 6500K                 |



#### PAR LIGHT \SL-48

| WATTS        | 54x3W   60x3W     |
|--------------|-------------------|
| ТҮРЕ         | DJ/Stage Light    |
| HOUSING      | Aluminium         |
| DRIVER       | Isolated (Indian) |
| POWER FACTOR | ≥ 0.95            |
| COLOURS      | All               |









A Group company of Still Electronics



Scan to download E- Catalogue

# Transform your space with STILL LED Lights!





#### Office Detail:

86, Badli Industrial Area, Phase – 2, New Delhi – 110042 Ph. 9810218846 Email: still@mail.com | Website: www.stillled.in

#### Sales Detail :

Sales & Marketing : 9710218846, 9810218840 Sales Executive : 9667092624 Email: stillled@mail.com